

Energy (Oil & Gas) / Georgia

JSC Georgian Oil and Gas Corporation

Update

Ratings

Foreign Currency	
Long-Term IDR Short-Term IDR	BB- B
Senior unsecured	BB-
Local Currency	
Long-Term IDR	BB-

Outlooks

Short-Term IDR

Foreign-Currency Long-Term IDR	Positive
Local-Currency Long-Term IDR	Positive

Financial Data JSC Georgian Oil and Gas Corporation

	31 Dec 13	31 Dec 12
Revenue (GEL 000)	325,761	299,551
Operating EBITDA (GEL 000)	108,439	100,774
Operating EBITDA margin (%)	33.3	33.6
Funds from operations (GEL 000)	123,377	99,456
Cash flow from operations (GEL 000)	152,081	65,563
Free cash flow (GEL 000)	43,278	-282,578
FFO gross interest coverage (x)	4.1	7.426
Total debt/EBITDA (x)	4.0	4.1
FFO adjusted net leverage (x)	2.0	2.5

Related Research

Fitch Revises Georgian Oil and Gas Corporation's Outlook to Positive; Affirms at 'BB- (March 2015)

Georgia (October 2014)

Analysts

Slava Demchenko +7 495 956 9901 maxim.edelson@fitchratings.com

Jakub Zasada +48 22 338 6295 jakub.zasada@fitchratings.com

Key Rating Drivers

Positive Outlook: The ratings for indirectly state-owned JSC Georgian Oil and Gas Corporation (GOGC) are aligned with the sovereign's ratings as the government of Georgia (BB-/Positive) considers the company critical to national energy policy. The revision of the Outlook to Positive from Stable in March 2015 followed a similar rating action for Georgia's IDRs. In aligning GOGC's ratings, Fitch considers the 100% indirect state ownership and strong management and governance links between GOGC and the state.

Strong Ties with Government: GOGC's operations are supervised by the Ministry of Energy and the company has the status of national oil company operating within the contractual framework of inter-governmental agreements between Georgia and Azerbaijan. The Georgian government has also stressed its commitment to continue supporting the financial health of GOGC in its discussions with Fitch.

Power Plant Construction on Track: GOGC and the Partnership Fund (PF, BB-/Positive) are constructing a USD220m 239 megawatt capacity gas-fired power plant in Gardabani (expected completion in 4Q15). GOGC is financing the project through equity contributions and loans to the power plant SPV and the PF, while GOGC retains managerial control of the SPV. The power plant has the status of guaranteed capacity provider and will receive a regulated revenue stream with an IRR of 12.5% over its asset life, guaranteed by the government.

'B+' Standalone Profile: We assess GOGC's standalone profile as commensurate with a 'B+' rating supported by the contractual nature of GOGC's revenues. GOGC receives a relatively stable income from regulated gas supply operations with SOCAR Gas Export and Import, a subsidiary of the State Oil Company of the Azerbaijan Republic (SOCAR, BBB-/Stable). Stable fee income from gas and oil transit operations also provides a predictable and high-margin revenue stream.

Leverage Depends on Investments: GOGC's gross leverage was broadly equal to 4.0x EBITDA in 2012-2014, which is in line with Fitch's guidance for a standalone rating in the upper 'B' category. We forecast a gradual decrease in leverage as the new power plant starts to generate revenue in the Autumn of 2015, but GOGC's credit metrics will depend on the company's future investment plans. GOGC is considering building a gas storage reservoir in a former oil field with the final investment decision expected in the second half of 2015.

Size, Capex Constrain Ratings: The principal rating constraints are the company's small size, high leverage until at least end-2015 and funding issues for the Gardabani power plant resulting in a negative free cash flow.

Rating Sensitivities

Government Support Key to Rating: GOGC's ratings will track any changes in the sovereign rating of Georgia. An aggressive investment programme resulting in a significant deterioration in standalone credit metrics or unanticipated changes in the contractual frameworks forming GOGC's midstream position could be negative for the rating.

Liquidity and Debt Structure

Good Liquidity: At end-2014, GOGC's short-term debt amounted to GEL7m and was fully covered by cash and short-term deposits of GEL176m.

www.fitchratings.com 13 April 2015



Peer Group

Issuer	Country
BBB-	
Intergas Central Asia JSC	Kazakhstan
KazTransGas Aimak JSC	Kazakhstan
KazTransGas JSC	Kazakhstan

Issuer Rating History

Date	LT IDR (FC)	Outlook/ Watch
9 Mar 15	BB-	Positive
23 Apr 14	BB-	Stable
17 Dec 13	BB-	Stable
26 Apr 13	BB-	Stable
13 Mar 13	BB-	Stable
30 Oct 12	BB-	Stable
27 Apr 12	BB-	Stable
19 Apr 12	BB-	

Snapshot Profile: Major Issuer-Specific Rating Factors and Trends

Rating Factor	Status ^a	Trend
Operations	Average	Neutral
Market position	Strong	Neutral
Finances	Average	Neutral
Governance	Average	Neutral
Geography	Average	Neutral

a Relative to peer group

Related Criteria

Corporate Rating Methodology (May 2014)

Immediate Peer Group - Comparative Analysis

Sector Characteristics

Operating Risks

Operating risks for pipeline operators typically lie in tariff stability, the degree to which volume risk (and/or fuel price risk) is absorbed by other parties, catastrophic physical failures, or more frequently, by any expansion they undertake outside their central regulated activity. Gas supply companies typically face stronger market-based risks, including price- and volume-matching risk, hedging, counterparty risk and liquidity management.

Financial Risks

The seasonality of supply and the volatility of commodity and volume risks are the main financial threats for midstream companies. Financing capex needs, and pressure to increase dividend payments may result in additional free cash-flow volatility.

Peer Group Analysis (2013)

	MRG BBB-/Stable	KazTransGas BBB-/Stable	KazTransOil BBB/Stable	GOGC BB-/Positive
Rating approach	Stand-alone	One notch below NC KMG	Stand-alone, capped by NC KMG	Aligned with sovereign
EBITDA (USDm)	181	516	685	68
FFO adj. net leverage (x)	5.8	1.5	Negative	2.0
FFO interest coverage (x)	2.0	10.4	n/a	4.1

Source: Fitch, Companies

Key Credit Characteristics

In addition to strong credit metrics, Fitch would consider transparent gas supply tariffs allowing for full cost pass-through as important for rating a gas pipeline and supplier at an investment-grade level. Long-term transportation contracts at specified volumes with strong counterparties would also be supportive.

Overview of Companies

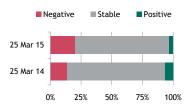
Madrilena Red de Gas S.A.U. (MRG, BBB-/Stable) – is the owner and operator of the third-largest natural gas distribution network in Spain. MRG is a pure unbundled regulated network company and therefore does not engage in any natural gas trading or supply activities. It has operations in more than 57 municipalities in the Autonomous Community of Madrid.

KazTransGas JSC (KTG, BBB-/Stable) – the ratings reflect its position as the operator of the Kazakh gas pipeline network, the only transit route for central Asian gas to Russia and Europe. The group's ratings are now notched down by one level from that of its parent, reflecting their close linkage, but also the limited legal ties between the two. KTG qualifies as a material subsidiary in JSC National Company KazMunayGas's (NC KMG, BBB/Stable) Eurobond documentation and is subject to cross-default provisions, but NC KMG does not guarantee KTG's debt.

KazTransOil JSC (KTO, BBB/Stable) – the ratings reflect its dominant position in the oil transportation sector in Kazakhstan, and the Kazakh economy's dependence on oil revenues. In 2012 KTO was granted "national operator" status which legally protects its monopolistic position. KTO shipped 60% of Kazakhstan's crude that year, excluding the volumes shipped by its two joint ventures with China National Petroleum Corporation (CNPC, A+/Stable) that operate the major parts of the Kazakhstan-China oil pipeline. KTO's ratings are capped by those of its parent NC KMG.



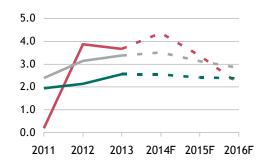
Distribution of Sector OutlooksDirectional Outlooks and Rating
Watches



Fitch's expectations are based on the agency's internally produced, conservative rating case forecasts. They do not represent the forecasts of rated issuers individually or in aggregate. Key Fitch forecast assumptions include:

- stable pipeline rental and oil transportation revenues;
- USD220m capex for Gardabani construction;
- Gardabani EBITDA contribution from 4Q15.

Leverage including Fitch expectations

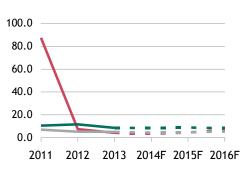


Debt Maturities and Liquidity at 2014

Debt maturities	GEL000
Short-term	6,986
Long-term	457,007
Cash and equivalents	182,189

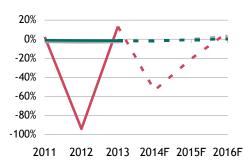
Interest Cover

including Fitch expectations



FCF/Revenues

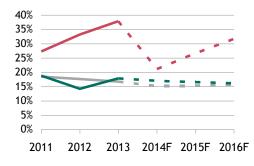
including Fitch expectations



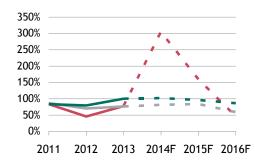
Definitions

- Leverage: Gross debt plus lease adjustment minus equity credit for hybrid instruments plus preferred stock divided by FFO plus gross interest paid minus interest received plus preferred dividends plus rental expense.
- Interest cover: FFO plus gross interest paid minus interest received plus preferred dividends divided by gross interest paid plus preferred dividends.
- FCF/revenue: FCF after dividends divided by revenue.
- FFO profitability: FFO divided by revenue.
- For further discussion of the interpretation of the tables and graphs in this report see Fitch's "Interpreting the New EMEA and Asia-Pacific Corporates Credit Update Format" Special Report, dated 25 November 2009 and available at www.fitchratings.com.

FFO Profitability including Fitch expectations



Capex/CFO including Fitch expectations



Gas Supply Market

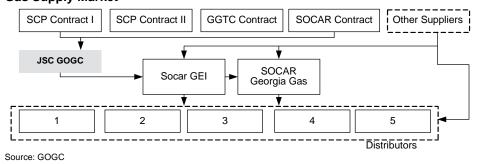




Figure 1			
Reconciliation of Key Financial Metrics for GOGC			
(GEL 000)	31 Dec 13	31 Dec 12	31 Dec 11
Interest bearing loans and borrowings	431,825	411,273	11,016
- Equity credit	0	0	0
= Total debt with equity credit	431,825	411,273	11,016
+ Total off-balance sheet debt (8 x long-term leases)	0	0	0
= Total lease-adjusted debt (a)	431,825	411,273	11,016
- Cash and equivalents (unrestricted)	194,541	142,672	35,079
= Net lease-adjusted debt (b)	237,284	268,601	-24,063
Net cash from operating activities (as reported)	150,977	85,467	89,392
- Net finance charges (d)	-5,564	6,908	-6,994
- Taxation paid	4,460	12,996	18,140
 Dividend received less dividends paid to minorities 	0	0	0
= Cash flow from operations	152,081	65,563	78,246
Change in working capital (a)	28,704	-33,893	12,768
= Funds flow from operations (FFO) (e)	123,377	99,456	65,478
Long-term (LT) leases (g)	0	0	0
FFO adjusted gross leverage (x)			
Net lease-adjusted debt/(FFO + net finance charge + LT leases)	3.7	3.9	0.2
(a/(e + d + g))			
FFO adjusted net leverage (x)			
Net lease-adjusted debt/(FFO + net finance charge + LT leases) (b/(e + d + g))	2.0	2.5	-0.4
Note: (a) represents change in trade and other receivables and payables as r Source: Fitch based on company reports	eported in the b	alance sheet	



JSC Georgian Oil and Gas Corporation FINANCIAL SUMMARY

	31 Dec 2013 GELth Year End	31 Dec 2012 GELth Year End	31 Dec 2011 GELth Year End
Profitability			
Revenue	325,761	299,551	239,917
Revenue Growth (%)	8.75	24.86	39.16
Operating EBIT	90,198	82,112	90,760
Operating EBITDA	108,439	100,774	109,422
Operating EBITDA Margin (%)	33.29	33.64	45.61
FFO Return on Adjusted Capital (%)	15.18	14.05	17.90
Free Cash Flow Margin (%)	13.29	(94.33)	2.29
Coverages (x)	4.42	7.40	87.42
FFO Gross Interest Coverage Operating EBITDA/Gross Interest Expense	4.13 3.80	7.43 7.04	163.56
FFO Fixed Charge Coverage (inc. Rents)	4.13	7.43	87.42
FCF Debt-Service Coverage	2.07	(13.82)	0.56
Cash Flow from Operations/Capital Expenditures	1.29	2.20	1.20
Debt Leverage of Cash Flow (x)			
Total Debt with Equity Credit/Operating EBITDA	3.98	4.08	0.10
Total Debt Less Unrestricted Cash/Operating EBITDA	2.19	2.67	(0.22)
Debt Leverage Including Rentals (x) Annual hire lease rent costs for long-term assets (reported and/or estimate)	n.a.	n.a.	n.a.
Gross Lease Adjusted Debt/Operating EBITDAR	3.98	4.08	0.10
Gross Lease Adjusted Debt /FFO+Int+Rentals	3.67	3.87	0.19
FFO Adjusted Net Leverage	2.01	2.53	(0.41)
FCF/Lease Adjusted Debt (%)	10.02	(68.71)	49.88
Debt Leverage Including Leases and Pension Adjustment (x)			
Pension and Lease Adjusted Debt /EBITDAR + Pension Cost	3.98	4.08	0.10
Balance Sheet Summary			
Readily Available Cash	194,541	142,672	35,079
Restricted/Not Readily Available Cash	78,493	52,854	n.a.
Short-Term Debt	6,126	5,090	10,362
Long-Term Senior Debt Subordinated debt	425,699	406,183	654
Equity Credit	n.a. n.a.	n.a. n.a.	n.a. n.a.
Total Debt with Equity Credit	431,825	411,273	11,016
Off-Balance-Sheet Debt	n.a.	n.a.	n.a.
Lease-Adjusted Debt	431,825	411,273	11,016
Fitch- identified Pension Deficit	n.a.	n.a.	n.a.
Pension Adjusted Debt	431,825	411,273	11,016
Cash Flow Summary			
Operating EBITDA	108,439	100,774	109,422
Gross Cash Interest Expense	(28,512)	(14,323)	(669)
Cash Tax	(4,460)	(12,996)	(18,140)
Associate Dividends	n.a.	n.a.	n.a.
Other Items before FFO (incl. interest receivable)	47,910	26,001	(25,135)
Funds from Operations Change in Working Capital	123,377 28,704	99,456 (33,893)	65,478 12,768
Cash Flow from Operations	152,081	65,563	78,246
Total Non-Operating/Non-Recurring Cash Flow	49,081	(270,887)	n.a.
Capital Expenditures	(117,525)	(29,754)	(65,251)
Dividends Paid	(40,359)	(47,500)	(7,500)
Free Cash Flow	43,278	(282,578)	5,495
Net (Acquisitions)/Divestitures	3,707	0	n.a.
Net Equity Proceeds/(Buyback)	0	0	(28,434)
Other Cash Flow Items	(68,522)	(10,086)	646
Total Change in Net Debt	(21,537)	(292,664)	(22,293)
Working Capital			
Accounts Receivable Days	84	71	42
Inventory Days	1	1	21
Accounts Payable Days	51	28	9



The ratings above were solicited by, or on behalf of, the issuer, and therefore, Fitch has been compensated for the provision of the ratings.

ALL FITCH CREDIT RATINGS ARE SUBJECT TO CERTAIN LIMITATIONS AND DISCLAIMERS. PLEASE READ THESE LIMITATIONS AND DISCLAIMERS BY FOLLOWING THIS LINK: HTTPS://FITCHRATINGS.COM/UNDERSTANDINGCREDITRATINGS. IN ADDITION, RATING DEFINITIONS AND THE TERMS OF USE OF SUCH RATINGS ARE AVAILABLE ON THE AGENCY'S PUBLIC WEB SITE AT WWW.FITCHRATINGS.COM. PUBLISHED RATINGS, CRITERIA, AND METHODOLOGIES ARE AVAILABLE FROM THIS SITE AT ALL TIMES. FITCH'S CODE OF CONDUCT, CONFIDENTIALITY, CONFLICTS OF INTEREST, AFFILIATE FIREWALL, COMPLIANCE, AND OTHER RELEVANT POLICIES AND PROCEDURES ARE ALSO AVAILABLE FROM THE CODE OF CONDUCT SECTION OF THIS SITE. FITCH MAY HAVE PROVIDED ANOTHER PERMISSIBLE SERVICE TO THE RATED ENTITY OR ITS RELATED THIRD PARTIES. DETAILS OF THIS SERVICE FOR RATINGS FOR WHICH THE LEAD ANALYST IS BASED IN AN EU-REGISTERED ENTITY CAN BE FOUND ON THE ENTITY SUMMARY PAGE FOR THIS ISSUER ON THE FITCH WEBSITE.

Copyright © 2015 by Fitch, Inc., Fitch Ratings Ltd. and its subsidiaries. 33 Whitehall Street, NY, NY 10004.Telephone: 1-800-753-4824, (212) 908-0500. Fax: (212) 480-4435. Reproduction or retransmission in whole or in part is prohibited except by permission. All rights reserved. In issuing and maintaining its ratings, Fitch relies on factual information it receives from issuers and underwriters and from other sources Fitch believes to be credible. Fitch conducts a reasonable investigation of the factual information relied upon by it in accordance with its ratings methodology, and obtains reasonable verification of that information from independent sources, to the extent such sources are available for a given security or in a given jurisdiction. The manner of Fitch's factual investigation and the scope of the third-party verification it obtains will vary depending on the nature of the rated security and its issuer, the requirements and practices in the jurisdiction in which the rated security is offered and sold and/or the issuer is located, the availability and nature of relevant public information, access to the management of the issuer and its advisers, the availability of pre-existing third-party verifications such as audit reports, agreed-upon procedures letters, appraisals, actuarial reports, engineering reports, legal opinions and other reports provided by third parties, the availability of independent and competent third-party verification sources with respect to the particular security or in the particular jurisdiction of the issuer, and a variety of other factors. Users of Fitch's ratings should understand that neither an enhanced factual investigation nor any third-party verification can ensure that all of the information Fitch relies on in connection with a rating will be accurate and complete. Ultimately, the issuer and its advisers are responsible for the accuracy of the information they provide to Fitch and to the market in offering documents and other reports. In issuing its ratings Fitch must re

The information in this report is provided "as is" without any representation or warranty of any kind. A Fitch rating is an opinion as to the creditworthiness of a security. This opinion is based on established criteria and methodologies that Fitch is continuously evaluating and updating. Therefore, ratings are the collective work product of Fitch and no individual, or group of individuals, is solely responsible for a rating. The rating does not address the risk of loss due to risks other than credit risk, unless such risk is specifically mentioned. Fitch is not engaged in the offer or sale of any security. All Fitch reports have shared authorship. Individuals identified in a Fitch report were involved in, but are not solely responsible for, the opinions stated therein. The individuals are named for contact purposes only. A report providing a Fitch rating is neither a prospectus nor a substitute for the information assembled, verified and presented to investors by the issuer and its agents in connection with the sale of the securities. Ratings may be changed or withdrawn at anytime for any reason in the sole discretion of Fitch. Fitch does not provide investment advice of any sort. Ratings are not a recommendation to buy, sell, or hold any security. Fatings do not comment on the adequacy of market price, the suitability of any security for a particular investor, or the tax-exempt nature or taxability of payments made in respect to any security. Fitch receives fees from issuers, insurers, guarantors, other obligors, and underwriters for rating securities. Such fees generally vary from US\$1,000 to US\$750,000 (or the applicable currency equivalent). The assignment, publication, or dissemination of a rating by Fitch shall not constitute a consent by Fitch to use its name as an expert in connection with any registration statement filed under the United States securities laws, the Financial Services and Markets Act 2000 of the United Kingdom, or the securities laws of any particular jurisdiction. Due to the relative